

Hintna Riese (56% Puregg



INCLINATION

PICHL GSIES


SKI LINES

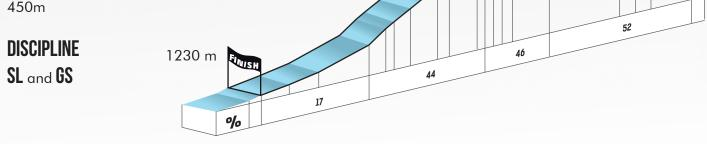
ICED SLOPE

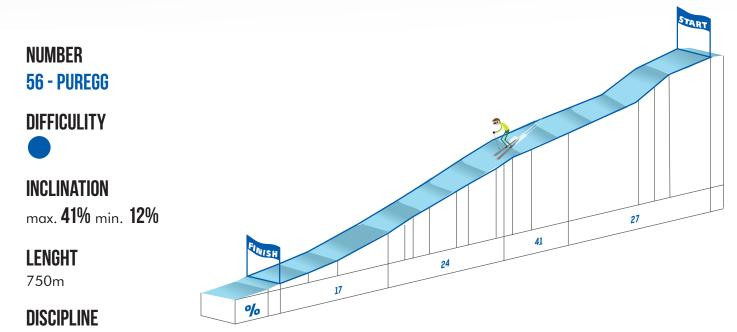
With a total length of 450 m and an average gradient of 42%, the ski run HINTNA RIESE is ideal for giant slalom and slalom training. New for the winterseason 2021/22 is the 750m long skirun PUREGG. Thanks to its excellent location, it is extremely well suited for early snow-making and perfectly groomed race tracks.

SERVICE


<u>Room for video analysis</u> <u>Catering - the big and small hunger can be satisfied in the ski hut</u>







SL and GS



RESERVATION

info@skilift-pichl.com Paul Ladstätter +39 348 306 5435

www.skilift-pichl.com